
Teaching Data Science and Statistical Computation to Undergraduates


bit.ly/uscots2017

@minebocek \>
mine-cetinkaya-rundel \(\circ)
mine@stat.duke.edu \>

Mine Çetinkaya-Rundel Duke University + RStudio



I'm interested in stats, but I have no idea where to get started.



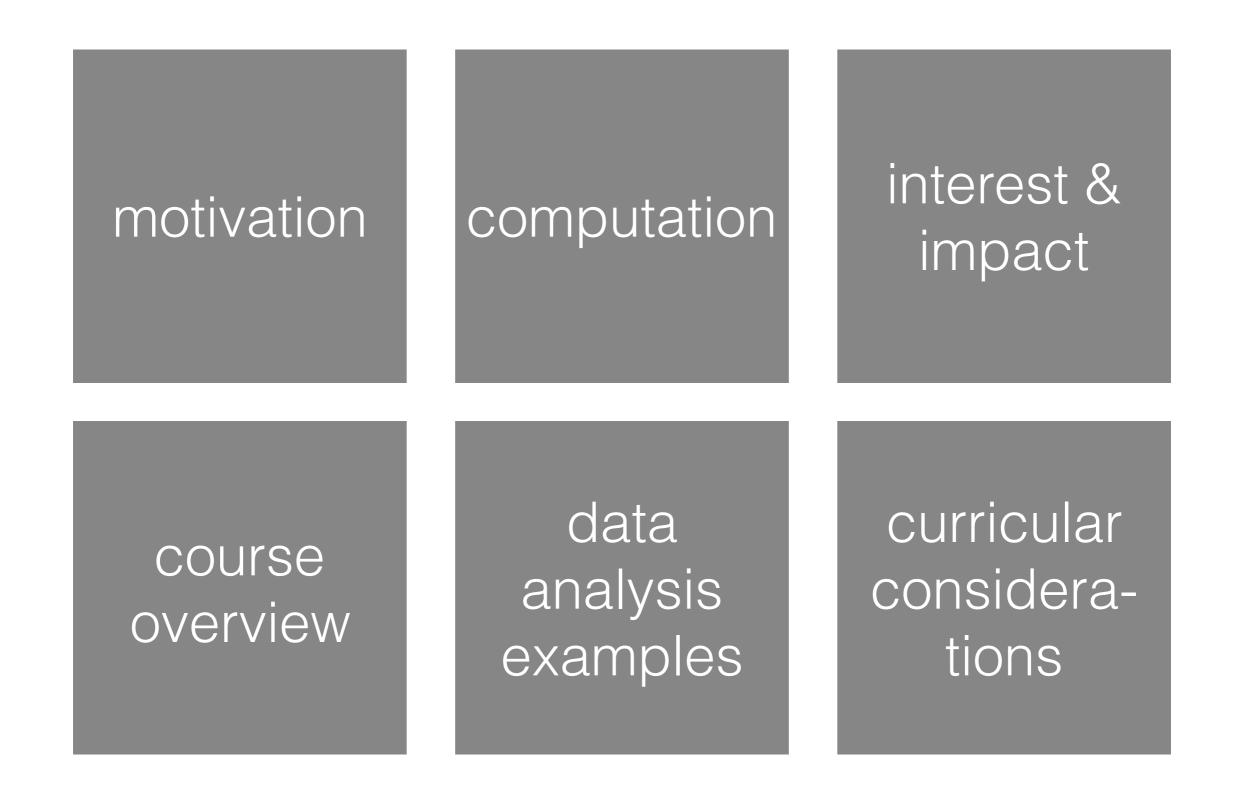
Im interested in stats, but I have no idea Sta 101 where to get started. 6)

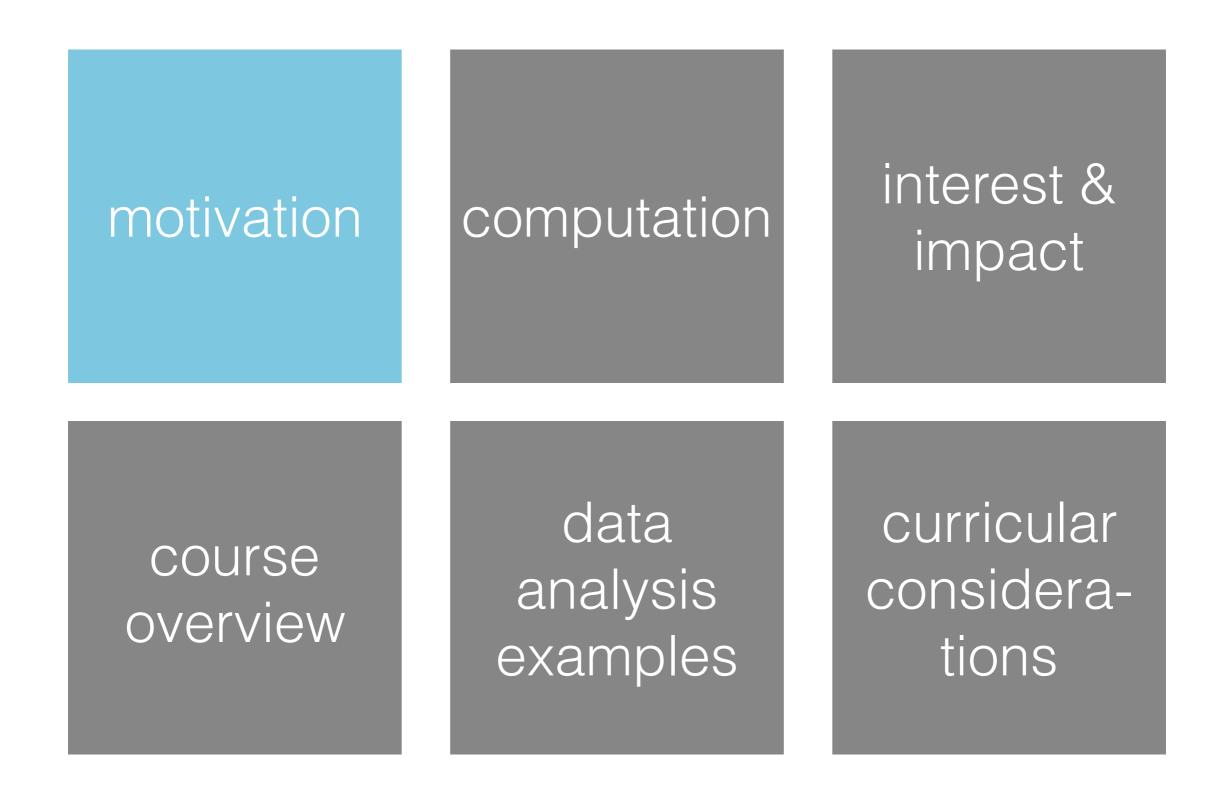
Im interested in stats, but I have no idea Calculus where to get started. $\mathbf{\hat{}}$

Im interested in stats, but I have no idea Probability where to get started.

Im interested in stats, but I have no idea Regression where to get started.

Im Intro to data science and statistics interested in stats, but I have no idea where to get started!





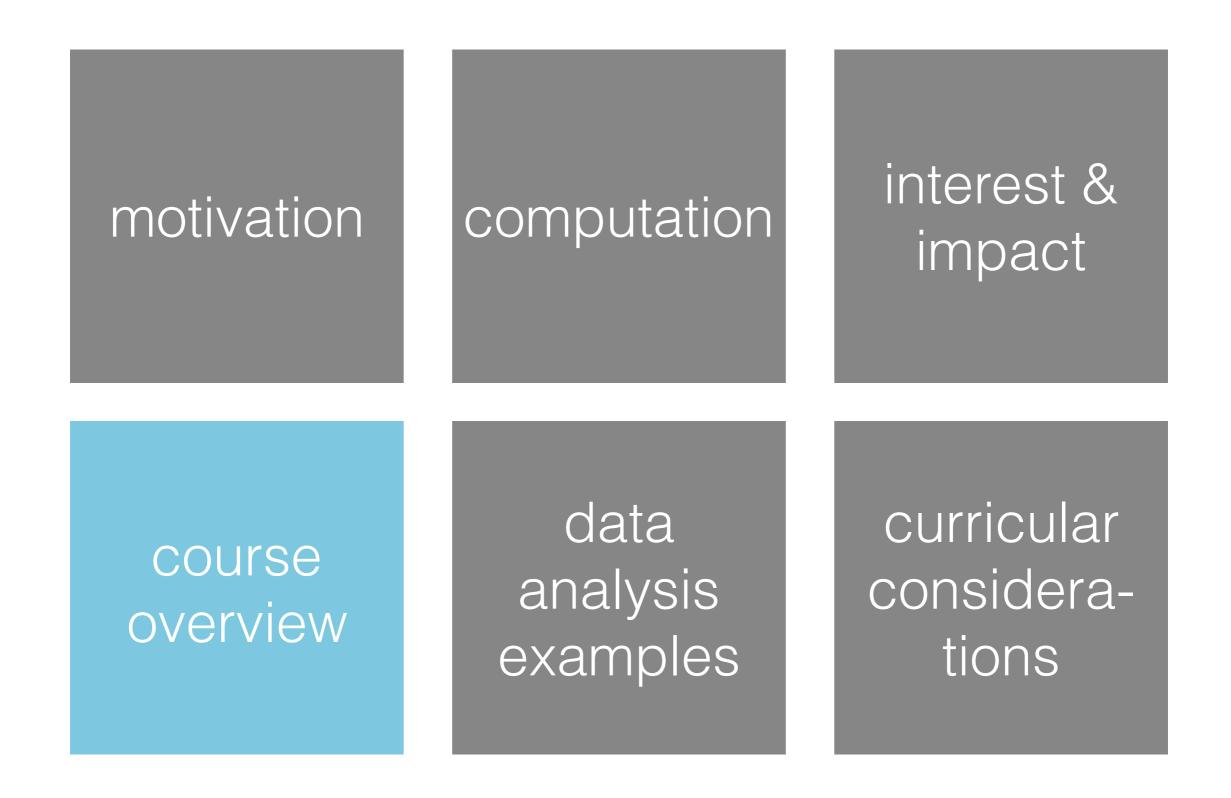
goal:

a course that provides a common (gateway) experience to students wanting to get started with stats, and that is

- 1. modern
- 2. places data front and center
- 3. quantitative (but not mathematical)
- 4. different than HS stats
- 5. challenging (but not intimidating)

start at the emphasize encourage + beginning of data modern and enforce working analysis cycle multivariate EDA collaboratively with data (think, code, + data collection and visualization write, present) cleaning teach underscore approach (not just expect) statistics from a effective model based communication reproducible computation of findings perspective

ask questions that students want to answer equip students with the tools to answer questions of their own choosing



this course doesn't yet exist, but...

Better Living Through Data Science:

Exploring / Modeling / Predicting / Understanding

Combines techniques from statistics, math, computer science, and social sciences, to learn how to use data to understand natural phenomena, explore patterns, model outcomes, and make predictions. Case studies include examples from election forecasts, movie reviews, and online dating match algorithms. Discussions around reproducibility, data sharing, data privacy will accompany these case studies. Gain experience in data wrangling and munging, exploratory data analysis, predictive modeling, and data visualization, and effective communication of results. Course will focus on R statistical computing language. No computing background necessary. For students in the FOCUS Program.

Part of the What If? Explaining the Past/Predicting the Future cluster.

first-year

Seminar for Undergrads interested in quantitative fields

curriculum:

data gathering + wrangling, EDA + visualization, multivariate modeling, basic inference, communication

structure:

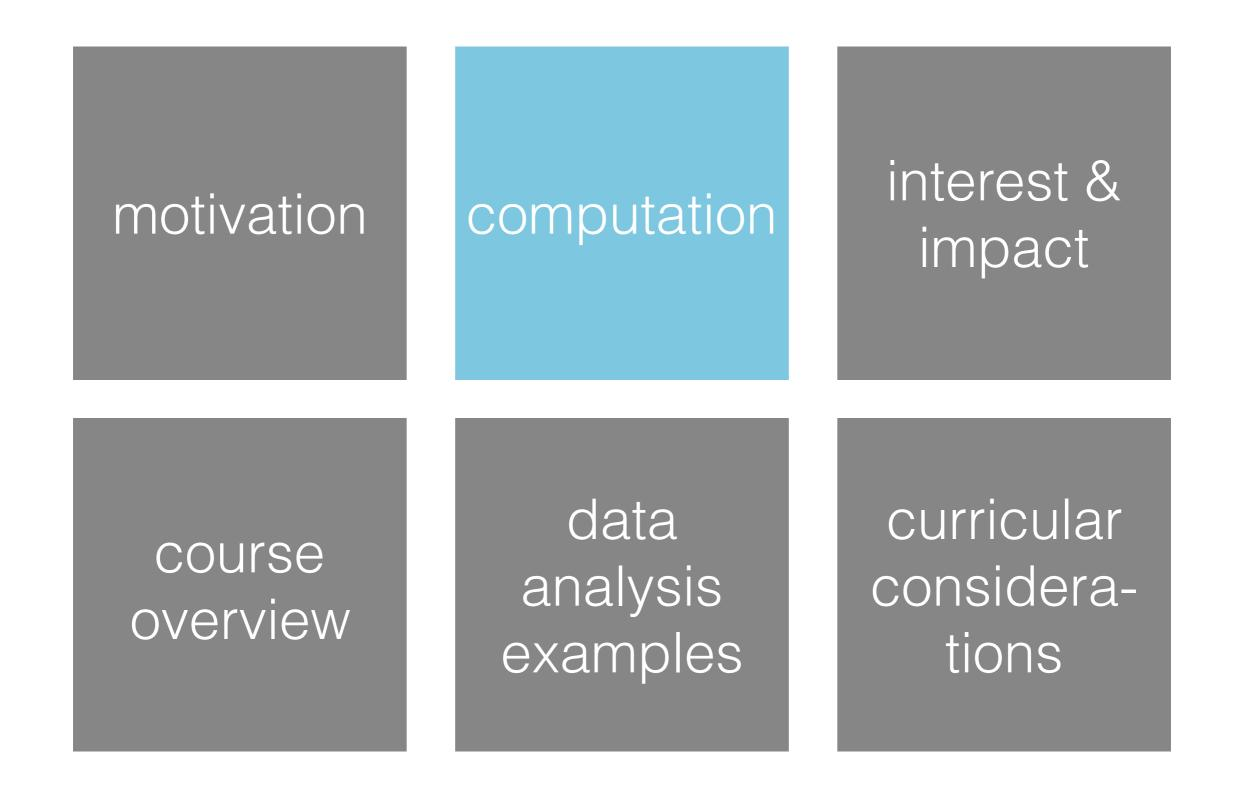
teams: in class exercises + projects indivudual: homework + take home midterm and final

applications:

movie reviews, airline delays, paris paintings, basketball, professor evals, etc.

assessment:

not just final work but also the process, peer evaluations and contribution diagnostics



core:

R + RStudio Server toolkit:

(mostly) tidyverse

reproducibility:

R Markdown + Git/GitHub

goal:

get started "like a knife through butter" to minimize time to first data visualization

how:

avoid local installation with RStudio Server (Pro)

at the end:

provide instructions for + help with local install

reproducibility:

train new analysts whose only workflow is a reproducible one

efficiency:

consistent formatting + built in "show your work" = easier grading

pedagogy:

code + output + prose together

syntax highlighting + notebooks FTW!

key to success:

iterative development: knit early, and often

Git + GitHub

version control:

lots of mistakes along the way, need ability keep track of history (revert)

collaboration:

platform and interface designed to enable collaboration

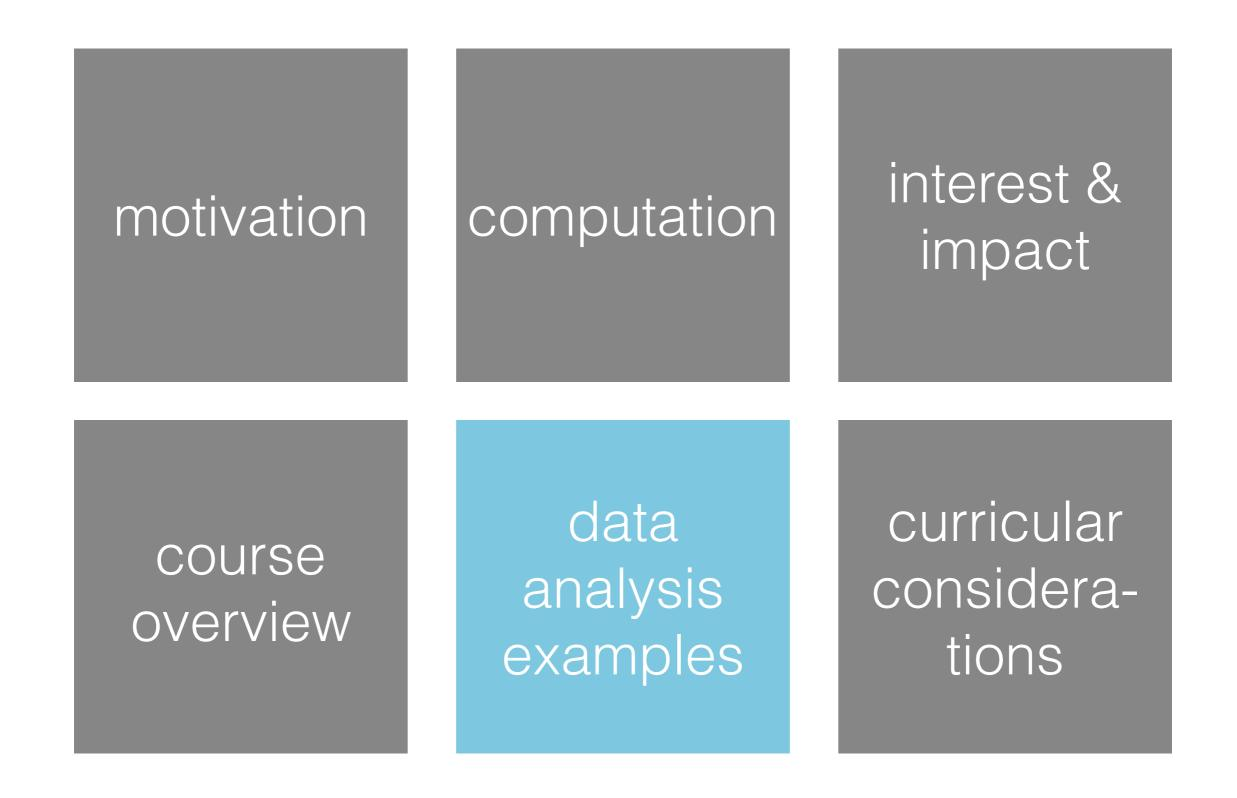
accountability:

transparent commit history

early intro:

mastery takes time, start early (day one)


marketability + discoverability



paris paintings



data expeditions



element of an undergraduate course that introduces students to exploratory data analysis pairs of grad students, work with course instructor to formulate a question, and a pathway through a dataset to explore the question

graduate student participants receive a travel grant

Source: <u>http://bigdata.duke.edu/data-expeditions</u>

meet the experts



Sandra Van Ginhoven PhD, Art History

Hilary Coe Cronheim PhD, Art History



data source: auction catalogs

89 Deux tableaux très riches de com- 10660 position, d'une belle exécution, & dont le mérite est très remarquable, chacun de 17 pouces 3 lignes de haut, sur 23 pouces de large; le premier, peint sur bois, vient du Cabinet de Madame la Comtesse de Verrue; il représente un départ pour la chasse : on y voit sur le devant un



Le second tableau, qui est sur toile, fait voir un terrein d'une grande étendue, près la mer qui est à gauche, & sur laquelle sont des vaisseaux : on y voit aussi des bagages que l'on décharge d'un charriot, des hommes, des femmes, des enfants, deux chevaux qui mangent, & des mulets chargés de bagages.

Two paintings very rich in composition, of a beautiful execution, and whose merit is very remarkable, each 17 inches 3 lines high, 23 inches wide; the first, painted on wood, comes from the Cabinet of Madame la Comtesse de Verrue; it represents a departure for the hunt: it shows in the front a child on a white horse, a man who gives the horn to gather the dogs, a falconer and other figures nicely distributed across the width of the painting; two horses drinking from a fountain; on the right in the corner a lovely country house topped by a terrace, on which people are at the table, others who play instruments; trees and fabriques pleasantly enrich the background.

data transcription

	A		B	С	D	E	F	G	Н			J		К		L			М		N	0)		Р		
1	name		ale	lot	dealer				school_ pntg	diff_o	riain	price		count	subjec	t		authorsta	ndard	ar	tistliving	author	rstyle	author		wini	nir
-		3			avaiti	<u>, cu</u>		Jui	<u>r''''9</u>			20100		Journ	Jeu			aunorate			astring						-
																ies, enfar e vu à tra		Bega, Cor	nolis								
2517	R1777-8	6 R	1777	86	R	1777	D/FL	D/FL	D/FL		0		620.0	1	une arc			Pieterszo				0 n/a		Corneille	e Bega	Lebr	rur
2518	R1777-8	7 R	1777	87	R	1777	D/FL	D/FL	D/FL		0	12	,000.0	1	Course	du harer	ng	Wouwerm	an, Philips			0 n/a		Philippe	Wouwern	nan: Don	jeı
2510	R1777-8	8 D	1777	88	R	1777		D/FL	D/FL		0	Q	,000.0	1	Daveao	lo sablon	nouv	Wouworm	an, Philips			0 n/a		Philippe	Wouwern	andam	abo
2319	R1777-0			00			DIFL	DIFL	DIFL		0	0	,000.0		Faysay		Ineux	vouwern	ian, Enilips			0 11/a		Philippe	vouwern		be
															Dápart	pour la											
2520	R1777-8	9a R	1777	89	R	1777	D/FL	D/FL	D/FL		0	5	,300.0	1	Départ chasse			Wouwerm	an, Philips			0 n/a		Philippe	Wouwern	nan: Lan	glie
	ſ	T	,		1	I						1	I							I		I				l	
1	R	L		S		Т	U	type	V interm	W		X	Y		Ζ	AA Surface	Rn	AB	AC		AD	AE		AF	AG	AH	
1	winningbid	der	winning	biddertype	endt	ouyer	Interm	.,,,,,,,,,,,,,,,,,,,,,,,,,,,,,,,,,,,,,,	ed	Height_	in	Width_in	Surface	_Rect	Diam_in		d Sh	hape	Surface	mat	terial	mat	qua	antity	nfigures	engraved	1 0
2516	Feuillet		D		D			0			16	20		320			sq	u_rect	3	20 toile)	t		1	0		0
2517	_ebrun, Jear Pierre	n-Baptiste	e- D		D			0		13.	25	11	1	145.75			sa	u_rect	145.	.75 bois	;	b		1	0		0
								•																	50		
2518	Donjeux, Vir	ncent	D		D			0			23	29.25	t	672.75			sq	lu_rect	672.	.75 toile)	τ		1	50		0
	_ambert, Jol																										
2519	Chevalier L	ambert)	C		С			0		:	23	30		690			sq	u_rect	6	90 toile)	t		1	0		1
	_anglier, Jac	caues for								-																	
2520	Poullain, Ant	toine	DC		С		1	1	D	17.:	25	23	3	396.75			sq	qu_rect	<mark></mark>	.75 bois	;	b	1	1	0		0
1	AG	AH	AI	AJ	AK	AL	AM	AN	AO	AP	AQ	AR	AS	AT	AU	AV	AW	AX	AY	AZ	BA	BB	BC	BD		BF	
1	nfigures e		1				figures			relig L	andsAL	lands_la	ands_						singlefig po		still_life						
		ingraveu	originar								•						Jeasann										
2516	0	0	0	0	() () 0	0 0	1	0	0	0	0		0 0	0		1 0	0	0	0	0		0	0	0	0
2517	0	0	0	0) (0 0	0 0	0	0	1	0	0		1 0	0		0 1	0	0	0	0		0	0	0	0
2518	50	0	0	1) () 1	1	1	0	0	0	0		0 0	0		0 1	0	0	0	0		0	0	0	0
2519	0	1	0	0			0	0	1	0	1	1	0		0 0	0		0 0	0	0	0	0		0	0	0	0
	-																										
2520		~				,						0			0 0			0	0	~				0	0	0	
2520	0	0	0	1	(,	0	0	0	0	1	0	1		0 0	0		0 0	0	0	0	0		0	0	0	0

data:

painting auction data 1764 - 1780

[3,393 × 57]

clean:

data cleaning (mostly) with dplyr

visualize:

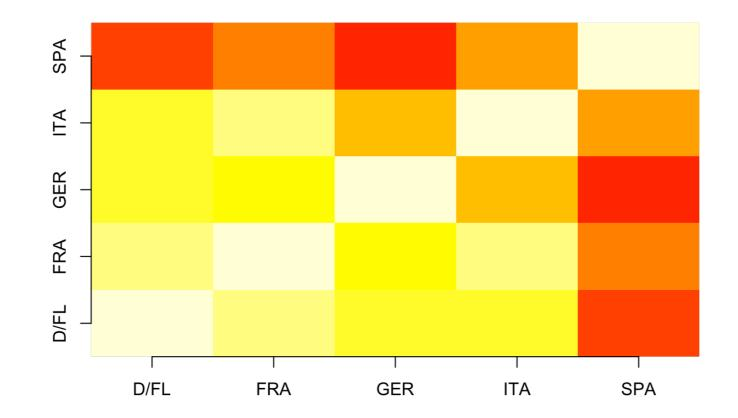
data visualization to explore patterns and possible interactions (mostly) with ggplot2

model:

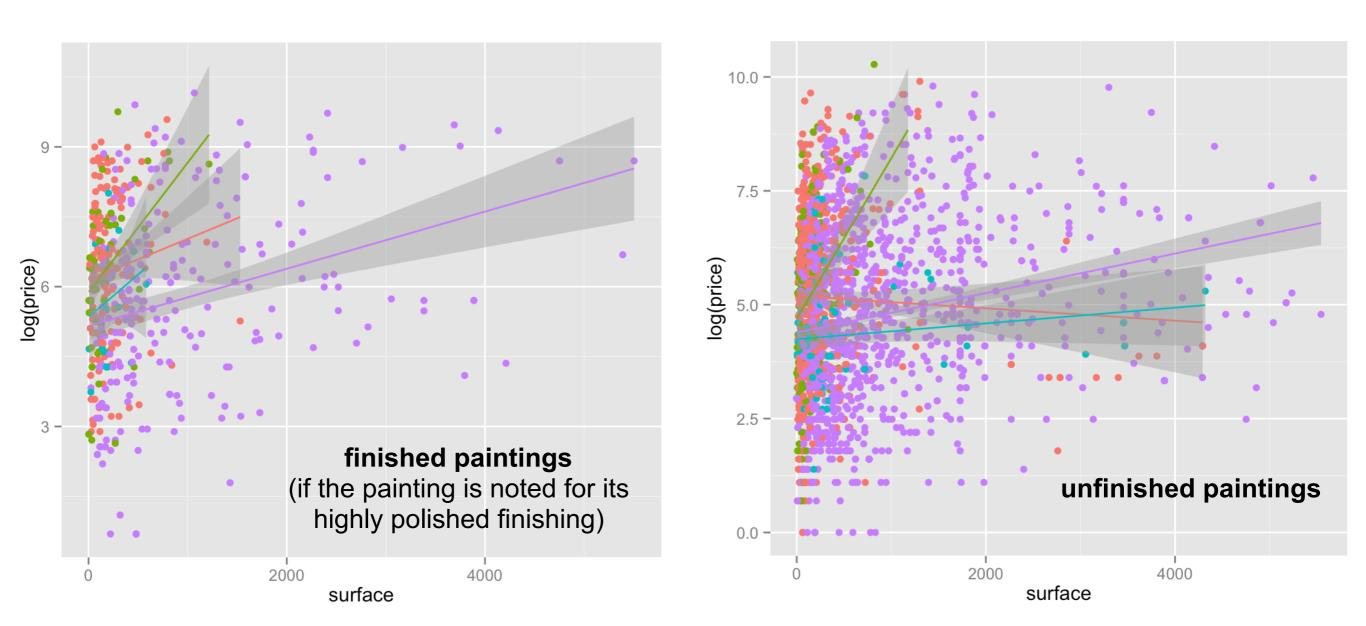
model price and log(price) and perform procedural and expert opinion based model selection Calculate a similarity score between different classes of art - score between 0 and 1, higher scores reflect a greater degree of similarity among features; i.e. a score of 1 would indicate identical vectors while a score of 0 would indicate vectors with no features in common.

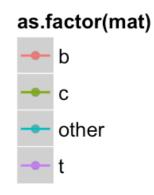
```
similarity = function (vec1, vec2) {
   mag1 = sqrt(vec1 %*% vec1)
   mag2 = sqrt(vec2 %*% vec2)
   return(vec1 %*% vec2 / mag1 / mag2)
}
```

Spanish art is most notably different from the other schools (Lighter colors indicate similarities, while deep red indicates large differences).



Copper paintings, though typically small, have a notably strong interation with surface area





non-standard application piqued student interest "massive" data overwhelming but expert input refreshing

unfamiliar variables made narrative challenging novel application pushed creativity

basketball



☆

5

11

2014-15 Schedule & Results Date Duke (RL] Opponent Dukan, N.C. (Cameron Indoor Stadium) W 113-44 9,314 6 p.m. 11/14 ~ Presbyterian 4 Durham, N.C. (Cameron Indoor Stadium) W 109-59 9,314 8 p.m. 11/15 ~ Fairfield 4 Durham, N.C. (Cameron Indoor Stadium) W 109-59 9,314 8 p.m. 11/12 ~ vs. Stemple 4 Brooklyn, N.Y. (Barclays Center) W 74-54 10,135 9:30 p.m. 11/22 ~ vs. Stanford 4 Brooklyn, N.Y. (Barclays Center) W 70-59 10,046 9:30 p.m. 11/26 Furman 4 Durham, N.C. (Cameron Indoor Stadium) W 93-54 9,314 12 p.m. 11/26 Furman 4 Durham, N.C. (Cameron Indoor Stadium) W 95-70 17,279 9:30 p.m. 12/15 Elon 2 Durham, N.C. (Cameron Indoor Stadium) W 86-56 9,314 12 p.m. 12/18 vs. Connecticut 2 East Rutherford, N.J. (tod Center) W 65-55 16,541 8 p.m. 12/29 <th>TV ESPNU ESPN3</th>	TV ESPNU ESPN3
11/14 ~ Presbyterian 4 Durham, N.C. (Cameron Indoor Stadium) W 113-44 9,314 6 p.m. 11/15 ~ Fairfield 4 Durham, N.C. (Cameron Indoor Stadium) W 109-59 9,314 8 p.m. 11/18 ¶1 vs. Temple 4 Brooklyn, NY. (Barclays Center) W 74-54 10,135 9:30 p.m. 11/21 ~ vs. Stanford 4 Brooklyn, NY. (Barclays Center) W 70-59 10,046 9:30 p.m. 11/26 Furman 4 Durham, N.C. (Cameron Indoor Stadium) W 93-54 9,314 12 p.m. 12/3 # at [2] Wisconsin 4 Madison, Wisc. (Kohl Center) W 80-70 17,279 9:30 p.m. 12/15 Elon 2 Durham, N.C. (Cameron Indoor Stadium) W 86-56 16,541 8 p.m. 12/18 vs. Connecticut 2 East Rutherford, N.J. (Izod Center) W 86-56 9,314 7 p.m. 12/21 Wofford 2 Durham, N.C. (Cameron Indoor Stadium) W 85-62	ESPNU ESPN3
11/18 ¶¶ vs. [19] Michigan State 4 Indianapolis, Ind. (Bankers Life Fieldhouse) W 81-71 19,306 7 p.m. 11/21 ~ vs. Stanford 4 Brooklyn, N.Y. (Barclays Center) W 74-54 10,135 9:30 p.m. 11/22 ~ vs. Stanford 4 Brooklyn, N.Y. (Barclays Center) W 70-59 10,046 9:30 p.m. 11/26 Furman 4 Durham, N.C. (Cameron Indoor Stadium) W 93-54 9,314 12 p.m. 11/30 Army 4 Durham, N.C. (Cameron Indoor Stadium) W 93-73 9,314 12 p.m. 12/15 Elon 2 Durham, N.C. (Cameron Indoor Stadium) W 75-52 9,314 7 p.m. 12/18 vs. Connecticut 2 East Rutherford, N.J. (Izd Center) W 66-59 9,314 7 p.m. 12/19 Toledo 2 Durham, N.C. (Cameron Indoor Stadium) W 86-59 9,314 3 p.m. 1/3 * Boston College 2 Durham, N.C. (Cameron Indoor Stadium) W 84-55 9,314 4 p.m. 1/17 * at Wake Forest 2 Winston-Salem, N.C. (Joel Coliseum) W 73-65 12,651 9 p.m.	
11/21 ~ vs. Temple 4 Brooklyn, N.Y. (Barclays Center) W 74-54 10,135 9:30 p.m. 11/22 ~ vs. Stanford 4 Brooklyn, N.Y. (Barclays Center) W 70-59 10,046 9:30 p.m. 11/26 Furman 4 Durham, N.C. (Cameron Indoor Stadium) W 93-54 9,314 12 p.m. 11/30 Army 4 Durham, N.C. (Cameron Indoor Stadium) W 93-73 9,314 12 p.m. 12/15 Elon 2 Durham, N.C. (Cameron Indoor Stadium) W 75-62 9,314 7 p.m. 12/18 vs. Connecticut 2 East Rutherford, N.J. (Izod Center) W 66-56 16,541 8 p.m. 12/18 vs. Connecticut 2 East Rutherford, N.J. (Izod Center) W 66-59 9,314 3 p.m. 12/29 Toledo 2 Durham, N.C. (Cameron Indoor Stadium) W 84-55 9,314 3 p.m. 1/3 * Boston College 2 Durham, N.C. (Cameron Indoor Stadium) W 73-65 12,651 9 p.m. 1/17 * at Wake Forest 2 Winston-Salem, N.C. (Oael Colliseum) L 75-87 19,500 1:30 p.m.	FCDN
11/22 ~ vs. Stanford 4 Brooklyn, N.Y. (Barclays Center) W 70-59 10,046 9:30 p.m. 11/26 Furman 4 Durham, N.C. (Cameron Indoor Stadium) W 93-54 9,314 5 p.m. 11/30 Army 4 Durham, N.C. (Cameron Indoor Stadium) W 93-73 9,314 12 p.m. 12/3 # at [2] Wisconsin 4 Madison, Wisc. (Kohl Center) W 80-70 17,279 9:30 p.m. 12/15 Elon 2 Durham, N.C. (Cameron Indoor Stadium) W 75-62 9,314 7 p.m. 12/18 vs. Connecticut 2 East Rutherford, N.J. (tzod Center) W 66-56 16,541 8 p.m. 12/19 Toledo 2 Durham, N.C. (Cameron Indoor Stadium) W 86-69 9,314 7 p.m. 12/31 Wofford 2 Durham, N.C. (Cameron Indoor Stadium) W 85-62 9,314 4 p.m. 1/7 * at Wake Forest 2 Winston-Salem, N.C. (Del Coliseum) W 73-65 12,651 9 p.m. 1/11 * at N.C. State 2 Raleigh, N.C. (PNC Arena) L 75-87 19,500 1:30 p.m.	ESPN
11/26 Furman 4 Durham, N.C. (Cameron Indoor Stadium) W 93-54 9,314 5 p.m. 11/30 Army 4 Durham, N.C. (Cameron Indoor Stadium) W 93-73 9,314 12 p.m. 12/15 Elon 2 Durham, N.C. (Cameron Indoor Stadium) W 75-62 9,314 7 p.m. 12/15 Elon 2 Durham, N.C. (Cameron Indoor Stadium) W 75-62 9,314 7 p.m. 12/18 vs. Connecticut 2 East Rutherford, N.J. (Izod Center) W 66-56 16,541 8 p.m. 12/19 Toledo 2 Durham, N.C. (Cameron Indoor Stadium) W 84-55 9,314 7 p.m. 12/11 Wofford 2 Durham, N.C. (Cameron Indoor Stadium) W 84-55 9,314 9 p.m. 1/1 at Wake Forest 2 Winston-Salem, N.C. (olel Coliseum) W 73-65 12,651 9 p.m. 1/11 * at N.C. State 2 Raleigh, N.C. (PNC Arena) L 75-87 19,500 1:30 p.m. 1/13 * Miami 4 Durham, N.C. (Cameron I	TruTV
11/30 Army 4 Durham, N.C. (Cameron Indoor Stadium) W 93-73 9,314 12 p.m. 12/3 # at [2] Wisconsin 4 Madison, Wisc. (Kohl Center) W 80-70 17,279 9:30 p.m. 12/15 Elon 2 Durham, N.C. (Cameron Indoor Stadium) W 75-62 9,314 7 p.m. 12/18 vs. Connecticut 2 East Rutherford, N.J. (Izod Center) W 66-56 16,541 8 p.m. 12/29 Toledo 2 Durham, N.C. (Cameron Indoor Stadium) W 86-69 9,314 7 p.m. 12/31 Wofford 2 Durham, N.C. (Cameron Indoor Stadium) W 84-55 9,314 3 p.m. 1/7 * at Wake Forest 2 Winston-Salem, N.C. (Joel Coliseum) W 73-65 12,651 9 p.m. 1/11 * at N.C. State 2 Raleigh, N.C. (PNC Arena) L 74-90 9,314 9 p.m. 1/17 * at [6] Louisville 4 Louisville, Ky. (KFC YumI Center) W 63-52 22,791 12 p.m. 1/18 * Pittsburgh 5 Durham, N.C. (Cameron I	TruTV
12/3 # at [2] Wisconsin 4 Madison, Wisc. (Kohl Center) W 80-70 17,279 9:30 p.m. 12/15 Elon 2 Durham, N.C. (Cameron Indoor Stadium) W 75-62 9,314 7 p.m. 12/18 vs. Connecticut 2 East Rutherford, N.J. (Izod Center) W 66-56 16,541 8 p.m. 12/29 Toledo 2 Durham, N.C. (Cameron Indoor Stadium) W 86-69 9,314 7 p.m. 12/31 Wofford 2 Durham, N.C. (Cameron Indoor Stadium) W 84-55 9,314 4 p.m. 1/3 * Boston College 2 Durham, N.C. (Cameron Indoor Stadium) W 85-62 9,314 4 p.m. 1/7 * at Wake Forest 2 Winston-Salem, N.C. (Joel Colliseum) W 73-65 12,651 9 p.m. 1/13 * Miami 4 Durham, N.C. (Cameron Indoor Stadium) L 74-90 9,314 9 p.m. 1/14 at N.C. State 2 Raleigh, N.C. (PNC Arena) L 75-87 19,500 1:30 p.m. 1/17 * at [6] Louisville 4 Louisville, Ky. (KFC Yuml Center) W 63-52 22	ESPNU
12/15 Elon 2 Durham, N.C. (Cameron Indoor Stadium) W 75-62 9,314 7 p.m. 12/18 vs. Connecticut 2 East Rutherford, N.J. (Izod Center) W 66-56 16,541 8 p.m. 12/29 Toledo 2 Durham, N.C. (Cameron Indoor Stadium) W 86-69 9,314 7 p.m. 12/21 Wofford 2 Durham, N.C. (Cameron Indoor Stadium) W 84-55 9,314 3 p.m. 1/3 * Boston College 2 Durham, N.C. (Cameron Indoor Stadium) W 85-62 9,314 4 p.m. 1/7 * at Wake Forest 2 Winston-Salem, N.C. (Old Coliseum) W 73-65 12,651 9 p.m. 1/11 * at N.C. State 2 Raleigh, N.C. (PNC Areal) L 74-90 9,314 9 p.m. 1/13 * Miami 4 Durham, N.C. (Cameron Indoor Stadium) W 79-55 9,314 7 p.m. 1/17 * at [6] Louisville 4 Louisville, Ky. (KFC Yum! Center) W 63-52 22,	ESPNU
12/18 vs. Connecticut 2 East Rutherford, N.J. (Izod Center) W 66-56 16,541 8 p.m. 12/29 Toledo 2 Durham, N.C. (Cameron Indoor Stadium) W 86-69 9,314 7 p.m. 12/31 Wofford 2 Durham, N.C. (Cameron Indoor Stadium) W 86-69 9,314 3 p.m. 1/3 * Boston College 2 Durham, N.C. (Cameron Indoor Stadium) W 84-55 9,314 4 p.m. 1/7 * at Wake Forest 2 Winston-Salem, N.C. (Joel Coliseum) W 73-65 12,651 9 p.m. 1/11 * at N.C. State 2 Raleigh, N.C. (PNC Arena) L 75-87 19,500 1:30 p.m. 1/13 * Miami 4 Durham, N.C. (Cameron Indoor Stadium) L 74-90 9,314 9 p.m. 1/17 * at [6] Louisville 4 Louisville, Ky. (KFC Yum! Center) W 63-52 22,791 12 p.m. 1/17 * at [6] Louisville 4 Louisville, Ky. (KFC Yum! Center) W 63-52 22,791 12 p.m. 1/16 * Pittsburgh 5 Durham, N.C. (Cameron Indoor Stadium) W 77-68 19,812 2 p.m.	ESPN
12/29 Toledo 2 Durham, N.C. (Cameron Indoor Stadium) W 86-69 9,314 7 p.m. 12/31 Wofford 2 Durham, N.C. (Cameron Indoor Stadium) W 86-69 9,314 3 p.m. 1/3 * Boston College 2 Durham, N.C. (Cameron Indoor Stadium) W 84-55 9,314 4 p.m. 1/7 * at Wake Forest 2 Winston-Salem, N.C. (Joel Collseum) W 73-65 12,651 9 p.m. 1/11 * at N.C. State 2 Raleigh, N.C. (PNC Arena) L 75-87 19,500 1:30 p.m. 1/13 * Miami 4 Durham, N.C. (Cameron Indoor Stadium) L 75-87 19,500 1:30 p.m. 1/17 * at [6] Louisville 4 Louisville, Ky. (KFC Yum! Center) W 63-52 22,791 12 p.m. 1/19 * Pittsburgh 5 Durham, N.C. (Cameron Indoor Stadium) W 77-68 19,812 2 p.m. 1/28 at [8] Notre Dame 4 Notre Dame, Ind. (Joyce Center) L 73-77	ESPNU
12/31 Wofford 2 Durham, N.C. (Cameron Indoor Stadium) W 84-55 9,314 3 p.m. 1/3 * Boston College 2 Durham, N.C. (Cameron Indoor Stadium) W 85-62 9,314 4 p.m. 1/7 * at Wake Forest 2 Winston-Salem, N.C. (Joel Coliseum) W 73-65 12,651 9 p.m. 1/11 * at N.C. State 2 Raleigh, N.C. (PNC Arena) L 75-87 19,500 1:30 p.m. 1/13 * Miami 4 Durham, N.C. (Cameron Indoor Stadium) L 74-90 9,314 9 p.m. 1/17 * at [6] Louisville 4 Louisville, Ky. (KFC Yum! Center) W 63-52 22,791 12 p.m. 1/19 * Pittsburgh 5 Durham, N.C. (Cameron Indoor Stadium) W 79-65 9,314 7 p.m. 1/28 at St. Johns 5 New York, N.Y. (Madison Square Garden) W 77-68 19,812 2 p.m. 1/28 at [8] Notre Dame 4 Notre Dame, Ind. (Joyce Center) L 73-77 9,149 7:30 p.m. 1/24 * Georgia Tech 4 </td <td>ESPN</td>	ESPN
1/3 * Boston College 2 Durham, N.C. (Cameron Indoor Stadium) W 85-62 9,314 4 p.m. 1/7 * at Wake Forest 2 Winston-Salem, N.C. (Joel Coliseum) W 73-65 12,651 9 p.m. 1/11 * at N.C. State 2 Raleigh, N.C. (PNC Arena) L 75-87 19,500 1:30 p.m. 1/13 * Miami 4 Durham, N.C. (Cameron Indoor Stadium) L 74-90 9,314 9 p.m. 1/17 * at [6] Louisville 4 Louisville, Ky. (KFC Yum! Center) W 63-52 22,791 12 p.m. 1/19 * Pittsburgh 5 Durham, N.C. (Cameron Indoor Stadium) W 79-65 9,314 7 p.m. 1/25 at St. Johns 5 New York, N.Y. (Madison Square Garden) W 77-68 19,812 2 p.m. 1/28 * at [8] Notre Dame 4 Notre Dame, Ind. (Joyce Center) L 73-77 9,149 7:30 p.m. 1/14 * at [2] Virginia 4 Charlottesville, Va. (John Paul Jones Arena) W 69-63 14,593 7 p.m. 2/4 * Georgia Tech 4 Durham, N.C. (Cameron Indoor Stadium) W 90-60 9,314 1 p.m.	ESPN2
1/7 * at Wake Forest 2 Winston-Salem, N.C. (Joel Coliseum) W 73-65 12,651 9 p.m. 1/11 * at N.C. State 2 Raleigh, N.C. (PNC Arena) L 75-87 19,500 1:30 p.m. 1/13 * Miami 4 Durham, N.C. (Cameron Indoor Stadium) L 74-90 9,314 9 p.m. 1/17 * at [6] Louisville 4 Louisville, Ky. (KFC Yum! Center) W 63-52 22,791 12 p.m. 1/19 * Pittsburgh 5 Durham, N.C. (Cameron Indoor Stadium) W 79-65 9,314 7 p.m. 1/25 at St. Johns 5 New York, N.Y. (Madison Square Garden) W 77-68 19,812 2 p.m. 1/28 * at [8] Notre Dame 4 Notre Dame, Ind. (Joyce Center) L 73-77 9,149 7:30 p.m. 1/31 * at [2] Virginia 4 Charlottesville, Va. (John Paul Jones Arena) W 69-63 14,593 7 p.m. 2/4 * Georgia Tech 4 Durham, N.C. (Cameron Indoor Stadium) W 72-66 9,314 1 p.m. 2/7 * [10] Notre Dame 4 Durham, N.C. (Cameron Indoor Stadium) W 90-60 9,314 1 p.m	RSN
1/11 * at N.C. State 2 Raleigh, N.C. (PNC Arena) L 75-87 19,500 1:30 p.m. 1/13 * Miami 4 Durham, N.C. (Cameron Indoor Stadium) L 74-90 9,314 9 p.m. 1/17 * at [6] Louisville 4 Louisville, Ky. (KFC Yum! Center) W 63-52 22,791 12 p.m. 1/19 * Pittsburgh 5 Durham, N.C. (Cameron Indoor Stadium) W 79-65 9,314 7 p.m. 1/25 at St. Johns 5 New York, N.Y. (Madison Square Garden) W 77-68 19,812 2 p.m. 1/28 * at [8] Notre Dame 4 Notre Dame, Ind. (Joyce Center) L 73-77 9,149 7:30 p.m. 1/31 * at [2] Virginia 4 Charlottesville, Va. (John Paul Jones Arena) W 69-63 14,593 7 p.m. 2/4 * Georgia Tech 4 Durham, N.C. (Cameron Indoor Stadium) W 72-66 9,314 1 p.m. 2/7 * [10] Notre Dame 4 Durham, N.C. (Cameron Indoor Stadium) W 90-60 9,314 1 p.m. 2/9 * at Florida State	RSN
1/13 * Miami 4 Durham, N.C. (Cameron Indoor Stadium) L 74-90 9,314 9 p.m. 1/17 * at [6] Louisville 4 Louisville, Ky. (KFC Yum! Center) W 63-52 22,791 12 p.m. 1/19 * Pittsburgh 5 Durham, N.C. (Cameron Indoor Stadium) W 79-65 9,314 7 p.m. 1/25 at St. Johns 5 New York, N.Y. (Madison Square Garden) W 77-68 19,812 2 p.m. 1/28 * at [8] Notre Dame 4 Notre Dame, Ind. (Joyce Center) L 73-77 9,149 7:30 p.m. 1/31 * at [2] Virginia 4 Charlottesville, Va. (John Paul Jones Arena) W 69-63 14,593 7 p.m. 2/4 * Georgia Tech 4 Durham, N.C. (Cameron Indoor Stadium) W 72-66 9,314 7 p.m. 2/7 * [10] Notre Dame 4 Durham, N.C. (Cameron Indoor Stadium) W 90-60 9,314 1 p.m. 2/9 * at Florida State 4 Tallahassee, Fla. (Donald L. Tucker Center) W 73-70 11,498 7 p.m. 2/14 <	ACCN
1/17 * at [6] Louisville 4 Louisville, Ky. (KFC Yum! Center) W 63-52 22,791 12 p.m. 1/19 * Pittsburgh 5 Durham, N.C. (Cameron Indoor Stadium) W 79-65 9,314 7 p.m. 1/25 at St. Johns 5 New York, N.Y. (Madison Square Garden) W 77-68 19,812 2 p.m. 1/28 * at [8] Notre Dame 4 Notre Dame, Ind. (Joyce Center) L 73-77 9,149 7:30 p.m. 1/31 * at [2] Virginia 4 Charlottesville, Va. (John Paul Jones Arena) W 69-63 14,593 7 p.m. 2/4 * Georgia Tech 4 Durham, N.C. (Cameron Indoor Stadium) W 72-66 9,314 7 p.m. 2/7 * [10] Notre Dame 4 Durham, N.C. (Cameron Indoor Stadium) W 90-60 9,314 1 p.m. 2/9 * at Florida State 4 Tallahassee, Fla. (Donald L. Tucker Center) W 73-70 11,498 7 p.m. 2/14 * at Syracuse 4 Syracuse, N.Y. (Carrier Dome) W 80-72 35,446 6 p.m. 2/18 * [15] North Carolina 4 Durham, N.C. (Cameron Indoor Stadium) W 92-90 • </td <td>CBS</td>	CBS
1/19 * Pittsburgh 5 Durham, N.C. (Cameron Indoor Stadium) W 79-65 9,314 7 p.m. 1/25 at St. Johns 5 New York, N.Y. (Madison Square Garden) W 77-68 19,812 2 p.m. 1/28 * at [8] Notre Dame 4 Notre Dame, Ind. (Joyce Center) L 73-77 9,149 7:30 p.m. 1/31 * at [2] Virginia 4 Charlottesville, Va. (John Paul Jones Arena) W 69-63 14,593 7 p.m. 2/4 * Georgia Tech 4 Durham, N.C. (Cameron Indoor Stadium) W 72-66 9,314 7 p.m. 2/7 * [10] Notre Dame 4 Durham, N.C. (Cameron Indoor Stadium) W 90-60 9,314 1 p.m. 2/9 * at Florida State 4 Tallahassee, Fla. (Donald L. Tucker Center) W 73-70 11,498 7 p.m. 2/14 * at Syracuse 4 Syracuse, N.Y. (Carrier Dome) W 80-72 35,446 6 p.m. 2/18 * [15] North Carolina 4 Durham, N.C. (Cameron Indoor Stadium) W 92-90 • 9,314 9 p.m. 2/21 * Clemson 4 Durham, N.C. (Cameron Indoor Stadium) W 78-56 9,314 <td>ESPNU</td>	ESPNU
1/25 at St. Johns 5 New York, N.Y. (Madison Square Garden) W 77-68 19,812 2 p.m. 1/28 * at [8] Notre Dame 4 Notre Dame, Ind. (Joyce Center) L 73-77 9,149 7:30 p.m. 1/31 * at [2] Virginia 4 Charlottesville, Va. (John Paul Jones Arena) W 69-63 14,593 7 p.m. 2/4 * Georgia Tech 4 Durham, N.C. (Cameron Indoor Stadium) W 72-66 9,314 7 p.m. 2/7 * [10] Notre Dame 4 Durham, N.C. (Cameron Indoor Stadium) W 90-60 9,314 1 p.m. 2/9 * at Florida State 4 Tallahassee, Fla. (Donald L. Tucker Center) W 73-70 11,498 7 p.m. 2/14 * at Syracuse 4 Syracuse, N.Y. (Carrier Dome) W 80-72 35,446 6 p.m. 2/18 * [15] North Carolina 4 Durham, N.C. (Cameron Indoor Stadium) W 92-90 9,314 9 p.m. 2/21 * Clemson 4 Durham, N.C. (Cameron Indoor Stadium) W 78-56 9,314 4 p.m. 2/25 * at Virginia Tech 4 Blacksburg, Va. (Cassell Coliseum) W 91-86 9,847 <td>ESPN</td>	ESPN
1/28 * at [8] Notre Dame 4 Notre Dame, Ind. (Joyce Center) L 73-77 9,149 7:30 p.m. 1/31 * at [2] Virginia 4 Charlottesville, Va. (John Paul Jones Arena) W 69-63 14,593 7 p.m. 2/4 * Georgia Tech 4 Durham, N.C. (Cameron Indoor Stadium) W 72-66 9,314 7 p.m. 2/7 * [10] Notre Dame 4 Durham, N.C. (Cameron Indoor Stadium) W 90-60 9,314 1 p.m. 2/9 * at Florida State 4 Tallahassee, Fla. (Donald L. Tucker Center) W 73-70 11,498 7 p.m. 2/14 * at Syracuse 4 Syracuse, N.Y. (Carrier Dome) W 80-72 35,446 6 p.m. 2/18 * [15] North Carolina 4 Durham, N.C. (Cameron Indoor Stadium) W 92-90 • 9,314 9 p.m. 2/21 * Clemson 4 Durham, N.C. (Cameron Indoor Stadium) W 78-56 9,314 4 p.m. 2/25 * at Virginia Tech 4 Blacksburg, Va. (Cassell Coliseum) W 91-86 • 9,847 9 p.m. 2/28	ESPN
1/31 * at [2] Virginia 4 Charlottesville, Va. (John Paul Jones Arena) W 69-63 14,593 7 p.m. 2/4 * Georgia Tech 4 Durham, N.C. (Cameron Indoor Stadium) W 72-66 9,314 7 p.m. 2/7 * [10] Notre Dame 4 Durham, N.C. (Cameron Indoor Stadium) W 90-60 9,314 1 p.m. 2/9 * at Florida State 4 Tallahassee, Fla. (Donald L. Tucker Center) W 73-70 11,498 7 p.m. 2/14 * at Syracuse 4 Syracuse, N.Y. (Carrier Dome) W 80-72 35,446 6 p.m. 2/18 * [15] North Carolina 4 Durham, N.C. (Cameron Indoor Stadium) W 92-90 9,314 9 p.m. 2/21 * Clemson 4 Durham, N.C. (Cameron Indoor Stadium) W 78-56 9,314 4 p.m. 2/25 * at Virginia Tech 4 Blacksburg, Va. (Cassell Coliseum) W 91-86 9,847 9 p.m. 2/28 * Syracuse 4 Durham, N.C. (Cameron Indoor Stadium) W 73-54 9,314 7 p.m.	FOX
2/4 * Georgia Tech 4 Durham, N.C. (Cameron Indoor Stadium) W 72-66 9,314 7 p.m. 2/7 * [10] Notre Dame 4 Durham, N.C. (Cameron Indoor Stadium) W 90-60 9,314 1 p.m. 2/9 * at Florida State 4 Tallahassee, Fla. (Donald L. Tucker Center) W 73-70 11,498 7 p.m. 2/14 * at Syracuse 4 Syracuse, N.Y. (Carrier Dome) W 80-72 35,446 6 p.m. 2/18 * [15] North Carolina 4 Durham, N.C. (Cameron Indoor Stadium) W 92-90 • 9,314 9 p.m. 2/21 * Clemson 4 Durham, N.C. (Cameron Indoor Stadium) W 78-56 9,314 4 p.m. 2/25 * at Virginia Tech 4 Blacksburg, Va. (Cassell Coliseum) W 91-86 • 9,847 9 p.m. 2/28 * Syracuse 4 Durham, N.C. (Cameron Indoor Stadium) W 73-54 9,314 7 p.m.	ESPN2
2/7 * [10] Notre Dame 4 Durham, N.C. (Cameron Indoor Stadium) W 90-60 9,314 1 p.m. 2/9 * at Florida State 4 Tallahassee, Fla. (Donald L. Tucker Center) W 73-70 11,498 7 p.m. 2/14 * at Syracuse 4 Syracuse, N.Y. (Carrier Dome) W 80-72 35,446 6 p.m. 2/18 * [15] North Carolina 4 Durham, N.C. (Cameron Indoor Stadium) W 92-90• 9,314 9 p.m. 2/21 * Clemson 4 Durham, N.C. (Cameron Indoor Stadium) W 78-56 9,314 4 p.m. 2/25 * at Virginia Tech 4 Blacksburg, Va. (Cassell Coliseum) W 91-86• 9,847 9 p.m. 2/28 * Syracuse 4 Durham, N.C. (Cameron Indoor Stadium) W 73-54 9,314 7 p.m.	ESPN
2/9 * at Florida State 4 Tallahassee, Fla. (Donald L. Tucker Center) W 73-70 11,498 7 p.m. 2/14 * at Syracuse 4 Syracuse, N.Y. (Carrier Dome) W 80-72 35,446 6 p.m. 2/18 * [15] North Carolina 4 Durham, N.C. (Cameron Indoor Stadium) W 92-90 9,314 9 p.m. 2/21 * Clemson 4 Durham, N.C. (Cameron Indoor Stadium) W 78-56 9,314 4 p.m. 2/25 * at Virginia Tech 4 Blacksburg, Va. (Cassell Coliseum) W 91-86 9,847 9 p.m. 2/28 * Syracuse 4 Durham, N.C. (Cameron Indoor Stadium) W 73-54 9,314 7 p.m.	ESPN2
2/14 * at Syracuse 4 Syracuse, N.Y. (Carrier Dome) W 80-72 35,446 6 p.m. 2/18 * [15] North Carolina 4 Durham, N.C. (Cameron Indoor Stadium) W 92-90 9,314 9 p.m. 2/21 * Clemson 4 Durham, N.C. (Cameron Indoor Stadium) W 78-56 9,314 4 p.m. 2/25 * at Virginia Tech 4 Blacksburg, Va. (Cassell Coliseum) W 91-86 9,847 9 p.m. 2/28 * Syracuse 4 Durham, N.C. (Cameron Indoor Stadium) W 73-54 9,314 7 p.m.	CBS
2/18 * [15] North Carolina 4 Durham, N.C. (Cameron Indoor Stadium) W 92-90 • 9,314 9 p.m. 2/21 * Clemson 4 Durham, N.C. (Cameron Indoor Stadium) W 78-56 9,314 4 p.m. 2/25 * at Virginia Tech 4 Blacksburg, Va. (Cassell Coliseum) W 91-86 • 9,847 9 p.m. 2/28 * Syracuse 4 Durham, N.C. (Cameron Indoor Stadium) W 73-54 9,314 7 p.m.	ESPN
2/21 * Clemson 4 Durham, N.C. (Cameron Indoor Stadium) W 78-56 9,314 4 p.m. 2/25 * at Virginia Tech 4 Blacksburg, Va. (Cassell Coliseum) W 91-86 • 9,847 9 p.m. 2/28 * Syracuse 4 Durham, N.C. (Cameron Indoor Stadium) W 73-54 9,314 7 p.m.	ESPN
2/25 * at Virginia Tech 4 Blacksburg, Va. (Cassell Coliseum) W 91-86 • 9,847 9 p.m. 2/28 * Syracuse 4 Durham, N.C. (Cameron Indoor Stadium) W 73-54 9,314 7 p.m.	ESPN/ACCN
2/28 * Syracuse 4 Durham, N.C. (Cameron Indoor Stadium) W 73-54 9,314 7 p.m.	ESPN
	ESPN2
3/4 * Wake Forest 3 Durham, N.C. (Cameron Indoor Stadium) W 94-51 9,314 8 p.m.	ESPN
	ACCN
3/7 * at [19] North Carolina 3 Chapel Hill, N.C. (Dean Dome) W 84-77 21,750 9 p.m.	ESPN
3/12 \$\$\$ vs. N.C. State 2 Greensboro, N.C. (Greensboro Coliseum) W 77-53 22,026 7 p.m.	ESPN
3/13 \$\$\$\$ vs. [11] Notre Dame 2 Greensboro, N.C. (Greensboro Coliseum) L 64-74 22,026 9 p.m.	ESPN
3/20 !! vs. Robert Morris 4 Charlotte, N.C. (Time Warner Cable Arena) W 85-56 16,945 7 p.m.	CBS
3/22 !!! vs. San Diego State 4 Charlotte, N.C. (Time Warner Cable Arena) W 68-49 18,482 2 p.m.	CBS
3/27 !!!! vs. [19] Utah 4 Houston, Texas (NRG Stadium) W 63-57 21,168 7:45 p.m.	CBS
3/29 !!!!! vs. [7] Gonzaga 4 Houston, Texas (NRG Stadium) W 66-52 20,744 4 p.m.	CBS
4/4 !!!!! vs. [23] Michigan State 4 Indianapolis, Ind. (Lucas Oil Stadium) W 81-61 72,238 6 p.m.	TBS/TNT
4/6 !!!!!! vs. [3] Wisconsin 4 Indianapolis, Ind. (Lucas Oil Stadium) W 68-63 71,149 9:15 p.m.	CBS

			2014-15 Schedule & Resu	lts				
		Duke						
Date	[Rk] Opponent	Rank	Location (Venue)	S	core (OT)	Att.	Tip Time	TV
11/14	~ Presbyterian	4	Durham, N.C. (Cameron Indoor Stadium)	W	113-44	9,314	6 p.m.	ESPNU
11/15	~ Fairfield	4	Durham, N.C. (Cameron Indoor Stadium)	W	109-59	9,314	8 p.m.	ESPN3
11/18	¶¶ vs. [19] Michigan State	4	Indianapolis, Ind. (Bankers Life Fieldhouse)	W	81-71	19,306	7 p.m.	ESPN
11/21	~ vs. Temple	4	Brooklyn, N.Y. (Barclays Center)	W	74-54	10,135	9:30 p.m.	TruTV
11/22	~ vs. Stanford	4	Brooklyn, N.Y. (Barclays Center)	W	70-59	10,046	9:30 p.m.	TruTV
11/26	Furman	4	Durham, N.C. (Cameron Indoor Stadium)	W	93-54	9,314	5 p.m.	ESPNU
11/30	Army	4	Durham, N.C. (Cameron Indoor Stadium)	W	93-73	9,314	12 p.m.	ESPNU
12/3	# at [2] Wisconsin	4	Madison, Wisc. (Kohl Center)	W	80-70	17,279	9:30 p.m.	ESPN
12/15	Elon	2	Durham, N.C. (Cameron Indoor Stadium)	W	75-62	9,314	7 p.m.	ESPNU
12/18	vs. Connecticut	2	East Rutherford, N.J. (Izod Center)	W	66-56	16,541	8 p.m.	ESPN
12/29	Toledo	2	Durham, N.C. (Cameron Indoor Stadium)	W	86-69	9,314	7 p.m.	ESPN2
12/31	Wofford	2	Durham, N.C. (Cameron Indoor Stadium)	W	84-55	9,314	3 p.m.	RSN
1/3	* Boston College	2	Durham, N.C. (Cameron Indoor Stadium)	W	85-62	9,314	4 p.m.	RSN
1/7	* at Wake Forest	2	Winston-Salem, N.C. (Joel Coliseum)	W	73-65	12,651	9 p.m.	ACCN
1/11	* at N.C. State	2	Raleigh, N.C. (PNC Arena)	L	75-87	19,500	1:30 p.m.	CBS
1/13	* Miami	4	Durham, N.C. (Cameron Indoor Stadium)	L	74-90	9,314	9 p.m.	ESPNU
1/17	* at [6] Louisville	4	Louisville, Ky. (KFC Yum! Center)	W	63-52	22,791	12 p.m.	ESPN
1/19	* Pittsburgh	5	Durham, N.C. (Cameron Indoor Stadium)	W	79-65	9,314	7 p.m.	ESPN
1/25	at St. Johns	5	New York, N.Y. (Madison Square Garden)	W	77-68	19,812	2 p.m.	FOX
1/28	* at [8] Notre Dame	4	Notre Dame, Ind. (Joyce Center)	L	73-77	9,149	7:30 p.m.	ESPN2
1/31	* at [2] Virginia	4	Charlottesville, Va. (John Paul Jones Arena)	W	69-63	14,593	7 p.m.	ESPN
2/4	* Georgia Tech	4	Durham, N.C. (Cameron Indoor Stadium)	W	72-66	9,314	7 p.m.	ESPN2
2/7	* [10] Notre Dame	4	Durham, N.C. (Cameron Indoor Stadium)	W	90-60	9,314	1 p.m.	CBS
2/9	* at Florida State	4	Tallahassee, Fla. (Donald L. Tucker Center)	W	73-70	11,498	7 p.m.	ESPN
2/14	* at Syracuse	4	Syracuse, N.Y. (Carrier Dome)	W	80-72	35,446	6 p.m.	ESPN
2/18	* [15] North Carolina	4	Durham, N.C. (Cameron Indoor Stadium)	W	92-90 •	9,314	9 p.m.	ESPN/ACCN
2/21	* Clemson	4	Durham, N.C. (Cameron Indoor Stadium)	W	78-56	9,314	4 p.m.	ESPN
2/25	* at Virginia Tech	4	Blacksburg, Va. (Cassell Coliseum)	W	91-86 •	9,847	9 p.m.	ESPN2
2/28	* Syracuse	4	Durham, N.C. (Cameron Indoor Stadium)	W	73-54	9,314	7 p.m.	ESPN
3/4	* Wake Forest	3	Durham, N.C. (Cameron Indoor Stadium)	W	94-51	9,314	8 p.m.	ACCN
3/7	* at [19] North Carolina	3	Chapel Hill, N.C. (Dean Dome)	W	84-77	21,750	9 p.m.	ESPN
3/12	\$\$\$ vs. N.C. State	2	Greensboro, N.C. (Greensboro Coliseum)	W	77-53	22,026	7 p.m.	ESPN
3/13	\$\$\$\$ vs. [11] Notre Dame	2	Greensboro, N.C. (Greensboro Coliseum)	L	64-74	22,026	9 p.m.	ESPN
3/20	!! vs. Robert Morris	4	Charlotte, N.C. (Time Warner Cable Arena)	W	85-56	16,945	7 p.m.	CBS
3/22	!!! vs. San Diego State	4	Charlotte, N.C. (Time Warner Cable Arena)	W	68-49	18,482	2 p.m.	CBS
3/27	!!!! vs. [19] Utah	4	Houston, Texas (NRG Stadium)	W	63-57	21,168	7:45 p.m.	CBS
3/29	!!!!! vs. [7] Gonzaga	4	Houston, Texas (NRG Stadium)	W	66-52	20,744	4 p.m.	CBS
4/4	!!!!!! vs. [23] Michigan State	4	Indianapolis, Ind. (Lucas Oil Stadium)	W	81-61	72,238	6 p.m.	TBS/TNT
4/6	!!!!!!! vs. [3] Wisconsin	4	Indianapolis, Ind. (Lucas Oil Stadium)	W	68-63	71,149	9:15 p.m.	CBS

	Α	В	С	D	E	F	G	н	I	J
3	Durio		Dikk Opponent 1	Lonk	Execution (Vero	Sence (OC)	A4.	Tige There	TV	
4	14-Nov	~	Presbyterian	4	Durham, N.C. (w	113-44	9,314	6 p.m.	ESPNU
5	15-Nov	~	Fairfield	4	Durham, N.C. (w	109-59	9,314	8 p.m.	ESPN3
6	18-Nov	11	vs. [19] Michiga	4	Indianapolis, In	W	81-71	19,306	7 p.m.	ESPN
7	21-Nov	~	vs. Temple	4	Brooklyn, N.Y.	W	74-54	10,135	9:30 p.m.	TruTV
8	22-Nov	~	vs. Stanford	4	Brooklyn, N.Y.	W	70-59	10,046	9:30 p.m.	TruTV
9	26-Nov		Furman	4	Durham, N.C. (w	93-54	9,314	5 p.m.	ESPNU
10	30-Nov		Army	4	Durham, N.C. (w	93-73	9,314	12 p.m.	ESPNU
11	3-Dec	#	at [2] Wisconsir	4	Madison, Wisc.	W	80-70	17,279	9:30 p.m.	ESPN
12	15-Dec		Elon	2	Durham, N.C. (w	75-62	9,314	7 p.m.	ESPNU
13	18-Dec		vs. Connecticut	2	East Rutherford	w	66-56	16,541	8 p.m.	ESPN
14	29-Dec		Toledo	2	Durham, N.C. (w	86-69	9,314	7 p.m.	ESPN2
15	31-Dec		Wofford	2	Durham, N.C. (w	84-55	9,314	3 p.m.	RSN
16	<u>3-Jan</u>	*	Boston College	2	Durham, N.C. (w	85-62	9,314	4 p.m.	RSN
17	7-Jan	*	at Wake Forest	2	Winston-Salem,	w	73-65	12,651	9 p.m.	ACCN
18	11-Jan	*	at N.C. State	2	Raleigh, N.C. (F	L	75-87	19,500	1:30 p.m.	CBS
19	13-Jan	*	Miami	4	Durham, N.C. (L	74-90	9,314	9 p.m.	ESPNU
20	<u>17-Jan</u>	*	at [6] Louisville	4	Louisville, Ky.	W	63-52	22,791	12 p.m.	ESPN
21	<u> 19-Jan</u>	*	Pittsburgh	5	Durham, N.C. (W	79-65	9,314	7 p.m.	ESPN
22	<u>25-Jan</u>		at St. Johns	5	New York, N.Y	W	77-68	19,812	2 p.m.	FOX
23	<u>28-Jan</u>	*	at [8] Notre Dan	4	Notre Dame, Inc	L	73-77	9,149	7:30 p.m.	ESPN2
24	<u>31-Jan</u>	*	at [2] Virginia	4	Charlottesville,	W	69-63	14,593	7 p.m.	ESPN
25	<u>4-Feb</u>	*	Georgia Tech	4	Durham, N.C. (W	72-66	9,314	7 p.m.	ESPN2
26	<u>7-Feb</u>	*	[10] Notre Dam	4	Durham, N.C. (W	90-60	9,314	1 p.m.	CBS
27	<u>9-Feb</u>	*	at Florida State	4	Tallahassee, Fla	W	73-70	11,498	7 p.m.	ESPN
28	<u>14-Feb</u>	*	at Syracuse	4	Syracuse, N.Y.	W	80-72	35,446	6 p.m.	ESPN
29	<u>18-Feb</u>	*	[15] North Car	4	Durham, N.C. (W	92-90 •	9,314	9 p.m.	ESPN/ACCN
30	<u>21-Feb</u>	*	Clemson	4	Durham, N.C. (W	78-56	9,314	4 p.m.	ESPN
31	<u>25-Feb</u>	*	at Virginia Tech	4	Blacksburg, Va.	W	91-86 •	9,847	9 p.m.	ESPN2
32	<u>28-Feb</u>	*	Syracuse	4	Durham, N.C. (W	73-54	9,314	7 p.m.	ESPN
33	<u>4-Mar</u>	*	Wake Forest	3	Durham, N.C. (W	94-51	9,314	8 p.m.	ACCN
34	<u>7-Mar</u>	*	at [19] North Ca	3	Chapel Hill, N.C	W	84-77	21,750	9 p.m.	ESPN
35	<u>12-Mar</u>	\$\$\$	vs. N.C. State	2	Greensboro, N.O	W	77-53	22,026	7 p.m.	ESPN
36	<u>13-Mar</u>	\$\$\$\$	vs. [11] Notre D	2	Greensboro, N.O	L	64-74	22,026	9 p.m.	ESPN
37	<u>20-Mar</u>	!!	vs. Robert Morr	4	Charlotte, N.C.	W	85-56	16,945	7 p.m.	CBS
38	<u>22-Mar</u>	!!!	vs. San Diego S	4	Charlotte, N.C.	W	68-49	18,482	2 p.m.	CBS
39	<u>27-Mar</u>	1111	vs. [19] Utah	4	Houston, Texas	W	63-57	21,168	7:45 p.m.	CBS
40	29-Mar	11111	vs. [7] Gonzaga	4	Houston, Texas	W	66-52	20,744	4 p.m.	CBS
41	<u>4-Apr</u>	111111	vs. [23] Michiga	4	Indianapolis, In	W	81-61	72,238	6 p.m.	TBS/TNT
42	<u>6-Apr</u>	111111	vs. [3] Wisconsi	4	Indianapolis, In	W	68-63	71,149	9:15 p.m.	CBS

gather:

scrape data with **rvest**

clean:

clean the data with (mostly) dplyr

visualize:

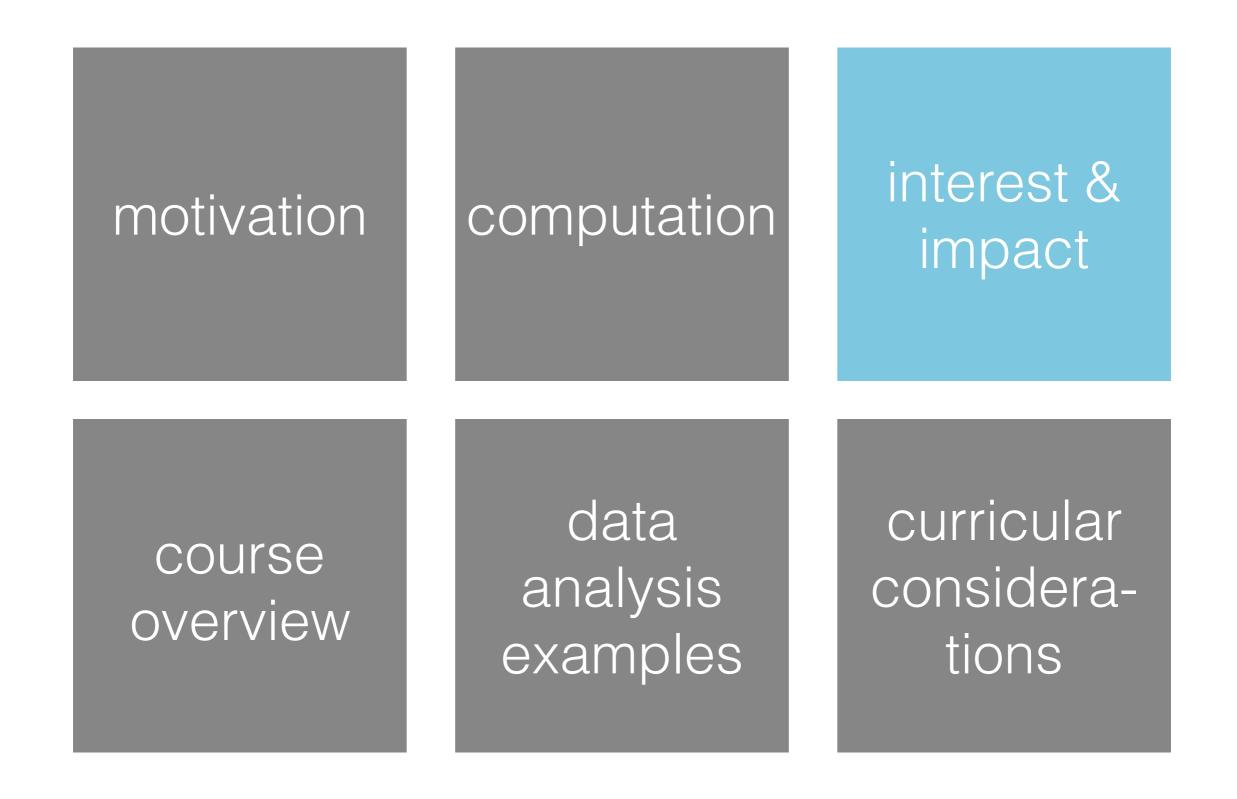
visualize the data with ggplot2 and shiny



Students upset b/c website they need to scrape data from for hw assignment is down. Bad assignment or good lesson in working w/ real data?



9:48 AM - 26 Nov 2015



duke focus:

first-year undergrads

modeling cluster: "What if? Explaining the Past, Predicting the Future"

interest in what If:

no hard data, but "definitely significant increase in applications the last two years than previous years"

interest in DS:

% of What If applicants interested in DS

> 2015: 76% 2016: 83%

pipeline for stats:

2014: 19% declared 2015: 31% declared 2016: ~40% expressed interest

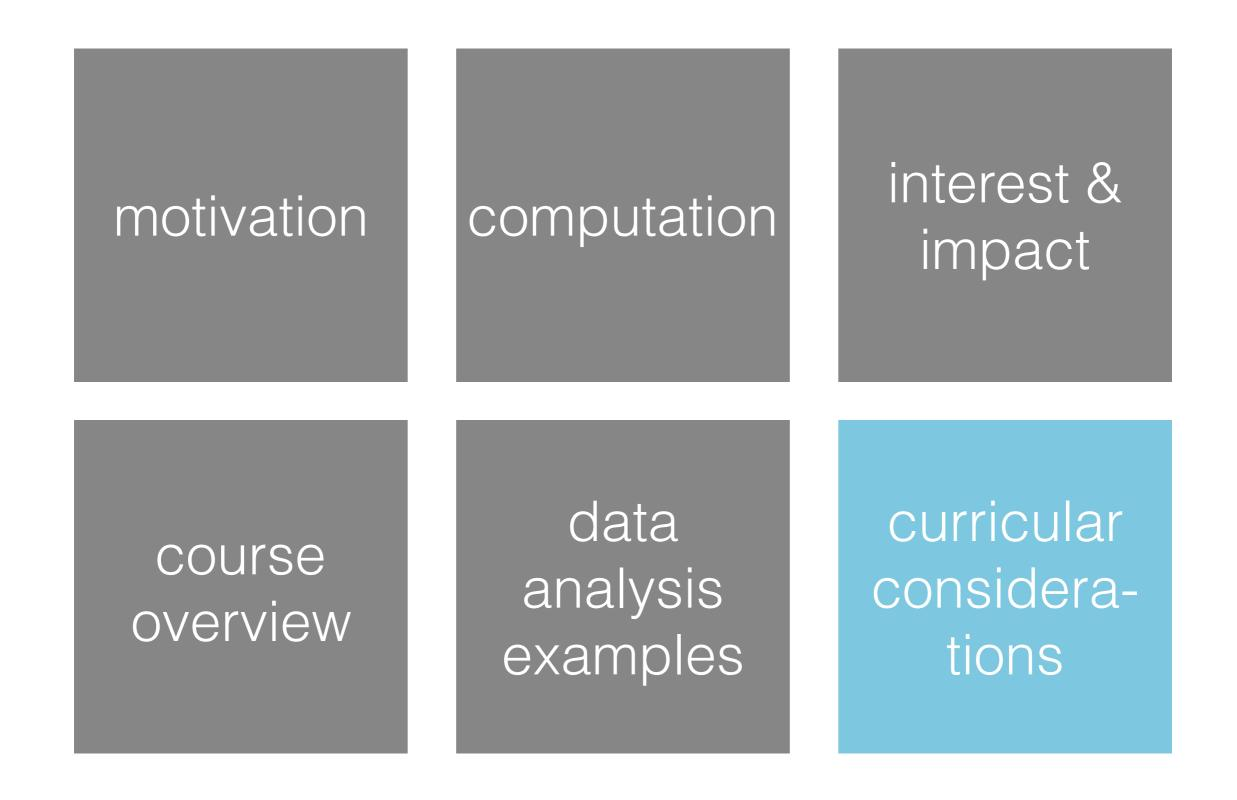
diversity:

% female 2014: 44% 2015: 50% 2016: 35%

~25% in Probability

curricular:

basis for gateway to stats major course to be offered in Spring 2018!



move away from ad-hoc computing education and/or expecting students to pick it up along the way

uniformity of tools is important: choose a toolkit that works for you and stick to it throughout the curriculum

teach computing early and often!



@minebocek
mine-cetinkaya-rundel
mine@stat.duke.edu

bit.ly/uscots2017